

CONTENTS

SHORT BELLY SPEY MEDIUM BELLY SPEY LONG BELLY SPEY

TECHNOLOGY	1	SPECIALTY SERIES	30
EURO NYMPH SERIES	3	PIKE MUSKY COMPACT FLOAT COMPACT INTERMEDIATE	NEW product
EURO NYMPH BRAID CORE HI-VIS EURO NYMPH BRAID CORE EURO NYMPH MONO CORE HI-VIS EURO NYMPH MONO CORE	NEW PRODUCT NEW PRODUCT NEW PRODUCT NEW PRODUCT	COMPACT SINK TYPE 3 / 6 / 9 BASS SALMON STEELHEAD QUICK DESCENT 15 QUICK DESCENT 24 CAMO TIP 7	
TROUT SERIES	7	RUNNING LINE GHOST TIP 3 / 5 / 15	NEW product
ULTRALIGHT TROUT BOSS DT TROUT BOSS FINESSE TROUT II		TROPIC PLUS SERIES	37
BIG FLY INDICATOR NYMPH LONG BELLY DISTANCE		TARPON REDFISH ALL PURPOSE TAPER BONEFISH	NEW product
STREAMER SERIES	13	GT / TUNA BILLFISH INTERMEDIATE BILLFISH SINKING	
STREAMER STREAMER SINK TIP 10		INTERMEDIATE TROPIC COMPACT	
STREAMER SINK TIP 15	10	HI-VIS FLIP GHOST TIP 9 / 15 HEAVY SINK	NEW size
COMPETITION SERIES	18	COLD SALT SERIES	46
FO-TECH FLOAT FO-TECH INTERMEDIATE FO-TECH TYPE 3 / 5 / 7 HOVER		REDFISH	40
SLOW INTERMEDIATE MEDIUM INTERMEDIATE FAST INTERMEDIATE		LIQUID CRYSTAL SERIES	49
SEEK TYPE 3 / 5 / 7 LEVEL SINK TYPE 3 / 5 / 7 / 9		GUIDE FLATS TAPER TARPON TAPER	
TWO-HANDED SERIES	25		
COMPACT SWITCH			

CLASSIC SERIES

53

NEW SIZE

IGFA

444 PEACH 444 SYLK 444 SL 444 MODERN TROUT 444 TROPIC ALL PURPOSE 444 SPRING CREEK 444 BIG SHOT 444 FULL SINKING TYPE 3 444 FULL SINKING TYPE 6 444 SINK TIP TYPE 3 444 SINK TIP TYPE 6 444 CLEAR CAMO INTERMEDIATE 444 CLEAR INTERMEDIATE **444 INTERMEDIATE** 333 TROUT / ALL PURPOSE 333 DOUBLE TAPER **NEW** PRODUCT 333 SINK TIP **NEW** PRODUCT **333 FULL SINKING TYPE 3 333 SALTWATER FLOATING**

TIPPET

63

67

ULTRA PREMIUM FLUOROCARBON FLUOROCARBON NYLON SUPER SUPPLE

LEADERS

FLUOROCARBON NYLON **NEW** SIZES SALTWATER **NEW** LENGTH BASS **NEW** PRODUCT SALMON STEELHEAD **NEW** PRODUCT

PHOTO CREDIT

PATRICK DUKE	CHRIS SHEEDER
CHRISTIAAN PRETORIUS	MATT RUSCH
FLY FISHING NATION	DOMINIC AGOSTINI
KNOX KRONENBERG	RYAN EDWARDS

LEADER MATERIAL	69
INDICATOR MONO	NEW COLOR
FLUOROCARBON	NEW SIZES
MONOFILAMENT	
EURO NYMPH	NEW size

TIE-ABLE STAINLESS STEEL

BACKING & EXTENSIONS

MICRON	
GEL SPUN	
SPLICEABLE HOLLOW CORE	NEW LENGTH
BRAIDED MONO	
WAXED BRAIDED MONO	
SINK TIP TYPE 3 / 6	NEW PRODUCT
TROLLING LINE	
LEVEL SINKING	

ACCESSORIES

75

73

TIPPET RINGS FLY LINE CLEANER PADS **FLY LINE CLEANER**

PERFORMANCE OUTFITS 77 **REELS & FLY RODS GUIDE SERIES COMBO OUTFIT NEW** PRODUCT

CROWN REEL NYMPH ROD SERIES MKII NYMPH RODS MKII RODS

LANCE WILT	RICHARD NICOLETTI
SILVER KINGS	LLEWELLYN CLAVEN
JAKO LUCAS	ROB HERRMANN
FLY LORDS	WILL TAYLOR



Welded loops make rigging fast, easy and reliable. Cortland loops are strong, secure and durable.



SHOOTING TECHNOLOGY

ST coating delivers a reduced-friction performance with a glass-smooth finish and remains a key element in line slickness over its life span.



HIGH FLOATING DYNA-TIP

Dyna-Tip technology reduces the density of fly line tips. Resulting in higher tip and leader flotation while improving line management.



Premium Tungsten material combined with unique tapers for fast sinking presentations.



COLD SALT TECHNOLOGY

A supple yet extremely durable saltwater coating allowing for a memory free line in cold conditions.



POLYETHYLENE

Liquid Crystal lines are built with a blend of Polyethylene compounds (PE) over a monofilament core resulting in the toughest, slickest-shooting, floating fly lines.



HANG MARKERS

Hang Technology is a highly visible color transition identifying when it's time to fish the "hang" during a retrieve.



Top Secret is a highly abrasion resistant, supple material allowing for superior knot strength while remaining virtually clear under water.




FIFTY+ CORE

Built for the most demanding species. Core strength of more than 50lbs allows anglers to put maximum drag and pressure on a fish without compromising the taper design or line density.



TROPIC PLUS

The perfect blend of advanced polymers to achieve a hard, durable surface that remains slick in extreme heat.





GRIP SET

Designed to give the angler a better hook set when targeting large game fish or fish with hard mouths.



X-STRONG CORE

Constructed with a tight weave and high pick count for extreme durability and maximum applied pressure.



HEAT-TEMPERED SURFACE TREATMENT

A process that incorporates extreme slickness additives. Seals out dirt and oils while maintaining an exceptionally low friction coefficient.



COLD TEMPERATURE

Ideal use in 30 - 50 degree (F) temperatures



WARM TEMPERATURE

Ideal use in 50 - 70 degree (F) temperatures



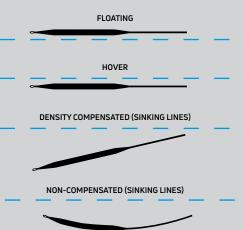
TROPICAL TEMPERATURE

Ideal use in 70 + degree (F) temperatures



GRAINS AT 30ft	GRAMS AT 30ft
60	3.90
80	5.20
100	6.50
120	7.80
140	9.10
160	10.40
185	12.00
210	13.60
240	15.55
280	18.15
330	21.40
380	24.60
450	29.20
500	32.40
	AT 30/t 60 80 100 120 140 160 185 210 240 280 330 380

FLY LINE DENSITY CHART TAPER PERFORMANCE





FLY LINE SINK RATES IPS: INCH PER SECOND


	0200112
HOVER	NEUTRAL
SLOW INTERMEDIATE	1 IPS
MEDIUM INTERMEDIATE	1.5 - 2 IPS
FAST INTERMEDIATE	2 - 3 IPS
TYPE 3	3 - 4 IPS
TYPE 4	4 - 5 IPS
TYPE 5	5 - 6 IPS
TYPE 6	6 - 7 IPS
TYPE 7	7 - 8 IPS
TYPE 9	9+ IPS

EURO NYMPH SERIES

DEVELOPED TO EXCEL IN ALL EURO AND MODERN NYMPHING TECHNIQUES

Our Euro Nymph lines are built with a strong, sensitive core enabling superior strike detection while reducing line sag between guides. Featuring a slick coating in a variety of tapers, sizes and colors.







EURO NYMPH SERIES

NEW PRODUCT EURO NYMPH BRAID CORE



FLOATING

FRESHWATER

LINE LENGTH: 90ft



The Euro Nymph Braid Core fly lines are ideal for all euro and modern nymphing tactics. Each taper profile can be used for a variety of techniques and is the lightest offering within the Euro Nymph Series. The most popular choice amongst anglers.

- Supple
- Braid Core

SAGE GREEN			
CORE: BRAIDED NYLON MULTIFILAMENT			
SIZE LEVEL	.022		
SIZE DT	.022		

NEW PRODUCT HI-VIS EURO NYMPH BRAID CORE



FLOATING

FRESHWATER

LINE LENGTH: 90ft



The Euro Nymph Hi-Vis Braid Core Level fly line is designed for those who need more of a visual reference for all euro and modern nymphing techniques. A supple braided nylon multifilament core is the least dense core offering creating better strike detection while remaining memory free.

• Supple

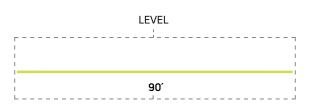
SIZE LEVEL

Braid Core

CHARTREUSE

CORE: BRAIDED NYLON MULTIFILAMENT

.022



WWW.CORTLANDLINE.COM

NEW PRODUCT EURO NYMPH MONO CORE



FLOATING

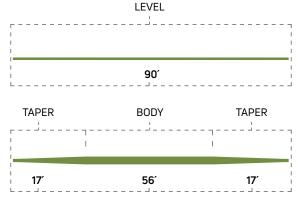
FRESHWATER

LINE LENGTH: 90ft



The Euro Nymph Mono Core fly lines are ideal for all euro and modern nymphing tactics. A monofilament core creates a stiffer, slicker overall line compared to the braided core option resulting in less line sag between the guides.

- Monofilament Core
- Reduce Line Sag



GECKO GREEN

CORE: MONOFILAMENT

SIZE LEVEL	.017	.022	-	-
SIZE DT	.017	.022	.024	.026

NEW PRODUCT HI-VIS EURO NYMPH MONO CORE



FLOATING

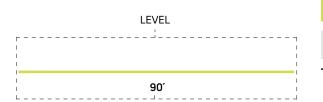
FRESHWATER

LINE LENGTH: 90ft



The Euro Nymph Hi-Vis Mono Core Level fly line is designed for those who need more of a visual reference for all euro and modern nymphing techniques. A monofilament core creates a stiffer, slicker overall line compared to the braided core option resulting in less line sag between the guides.

- Monofilament Core
- Reduce Line Sag



CHARTREUSE



TROUT SERIES

FOR VERSATILE ANGLERS WHO TARGET TROUT IN EVERY SEASON

Trout Series fly lines feature complex taper designs that deliver shoot-ability, versatility and consistency for every trout situation. Each Trout Series line features our signature Shooting Technology coating that prolongs the life of your line and reduces friction within your guides. Specialized braided nylon multifilament cores remain supple and tangle free in the coldest trout waters.







ULTRALIGHT



FLOATING

FRONT

TAPER

18´

FRONT

TAPER

18´

FLOATING

BODY

16

BODY

19´

80ft |

90ft

BACK

TAPER

6′

BACK

TAPER

8′

RUNNING

LINE

40´

RUNNING

LINE

45´

The Ultralight line features a long front taper for very delicate presentations and precise loop control. The thin overall diameter decreases water surface disturbance for smart, pressured fish. An ideal choice for dry fly anglers.

- Extremely Fine Front Taper
- Thinner Overall Diameter
- Delicate Presentations

FRESHWATER

AQUA GREEN / DARK GREEN / PALE YELLOW

CORE: BRAIDED NYL	ON MULTIFILAMENT

LINE LENGTHS.	2 - JWL BOFF	1 1 - Gwit QOF

SIZE WF	2	3	4	5	6
GRAIN WEIGHT	80	100	120	140	160



LINE LENGTH: 80ft / 90ft

TROUT BOSS DT



FRESHWATER

LINE LENGTH: 80ft / 90ft



TAPER	BODY	TAPER
	80ft	
6´	68′	6′
TAPER	BODY	
	90ft	
6´	78 ′	6´

Trout Boss Double Taper features an aggressive front taper that loads quickly for short range delivery. Long level body is ideal for roll casting at greater distances.

- Aggressive Front Taper
- Easy Mending
- High Floating

MOSS GREEN / YELLOW / ORANGE

LINE LENGTHS:	2 - 3wt 80ft	1	4 - 6wt 90ft
	2 0		

SIZE DT	2	3	4	5	6
GRAIN WEIGHT	100	120	140	160	185

TROUT BOSS



LINE LENGTH: 100ft

FLOATING



The Trout Boss features a complex taper design for any trout situation. The newly designed, thinner core easily casts dry flies, nymph rigs and streamers. An Ideal choice for an all-purpose fly line.

• Quick Loading

FRESHWATER

High Floating

CHARTREUSE / WHITE

GREEN / YELLOW

CORE: BRAIDED NYLON MULTIFILAMENT

	BODY	BACK TAPER	RUNNING LINE	
6 ′	20′	9 ′	65´	

SIZE WF CHARTREUSE / WHITE	-	3	4	5	6	7	8
SIZE WF green / yellow	2	3	4	5	6	7	8
GRAIN WEIGHT	100	120	140	160	185	210	240

FINESSE TROUT II

FLOATING



FRESHWATER

LINE LENGTH: 90ft



	BODY	BACK TAPER	RUNNING LINE	
10′	28′	5′	47	1

Our revolutionary Finesse Trout II was designed for lighter nymph rigs, dry flies and swinging wets. The extended body allows the angler to easily mend and adjust drifts in complex currents.

- Delicate Presentations
- Highly Accurate
- Extreme Line Control

HERON / LIGHT BLUE

SIZE WF	2	3	4	5	6
GRAIN WEIGHT	90	110	130	150	170

11

TROUT SERIES

BIG FLY			PS	6	эт			
FLOATING	FRESHWATI	ER					L	INE LENGTH: 100ft
	 The Big Fly's quick loading taper was designed for casting large flies. The aggressive front taper will punch through heavy winds and any harsh conditions you may face out on the water. Aggressive Taper High Floating Tip Quick Loading 					punch through		
BACK FRONT TAPER RUNNING TAPER BODY STEP LINE	CORE: BRAID	ED NYLC	N MULT	IFILAME	NT			
	SIZE WF	5	6	7	8	9	10	
3′ 16′ 7′ 10′ 64′	GRAIN WEIGHT	160	185	210	240	280	330	

INDICATOR NYMPH

FLOATING

FRESHWATER

The Indicator Nymph was designed for complete nymphing versatility. The extended body easily roll casts and mends indicator rigs. The Hi-Vis tip is ideal for identifying subtle changes in line direction when detecting bites.

- High-Visibility Indicator Tip
- Easy Roll Casting Design

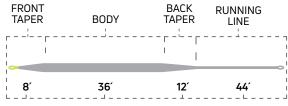
CHARTREUSE / GRAY

SIZE WF	4	5	6	7	8
GRAIN WEIGHT	120	140	160	185	210



- Short Front Taper

		• Ea
BACK	RUNNING	CO







LONG BELLY DISTANCE



FLOATING

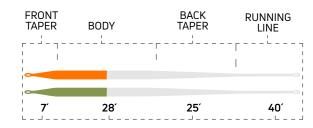
FRESHWATER

LINE LENGTH: 100ft



The Long Belly Distance was designed for complete distance versatility. The long head design allows for quick line pick up, rolling casting and mending at long distances.

- True Line Size
- 60ft Head Length
- High Floating



ORANGE / WHITE MOSS / WHITE

SIZE WF	4	5	6	7	8
GRAIN WEIGHT	120	140	160	185	210



STREAMER SERIES

BUILT FOR STREAMER JUNKIES, BY STREAMER JUNKIES

Crafted to deliver large flies and built with an extremely durable coating to withstand daily abuse.







STREAMER



FLOATING

FRESHWATER

LINE LENGTH: 100ft



Cortland's Streamer line is built with an aggressive short taper design to deliver large flies with ease. The over-weighted floating head loads rods quick and the two color profile is perfect for identifying taper points.

- Short Aggressive Taper
- Easily Casts Large Flies
- High Floating

FRONT BACK RUNNING TAPER BODY TAPER STEP LINE

CORE: BRAIDED NYLON MULTIFILAMENT

SIZE WF	5	6	7	8
GRAIN WEIGHT	160	185	210	240

STREAMER SINK TIP 10

SINKING / FLOATING



LINE LENGTH: 100ft



Streamer Sink Tip 10 is built with an aggressive short taper design that features a 10ft type 6 sinking tip (6 Inches Per Second). The over-weighted head loads rods quick and easily casts all streamer patterns. Our Tungsten Tip Technology ensures your flies get down immediately.

ST

- 10ft Type 6 Sink Tip
- Short Aggressive Taper
- Floating Running line

BLACK / OLIVE

	BACK TAPER	STEP		
10′ 6′	10′ 	10′	64´	

SIZE WF	5	6	7	8
GRAIN WEIGHT	160	185	210	240

STREAMER SINK TIP 15



SINKING / FLOATING

FRESHWATER

LINE LENGTH: 100ft



Streamer Sink Tip 15 is built with an aggressive short taper design that features a 15 ft type 6 sinking tip (6 Inches Per Second). The over-weighted head loads rods quick and easily casts all streamer patterns. Our Tungsten Tip Technology ensures your flies get down immediately. Designed for larger rivers with deep and fast currents.

- 15ft Type 6 Sink Tip
- Short Aggressive Taper
- Floating Running line



	BODY	BACK TAPER	STEP 	RUNNING LINE	
15′	6′ _ L	10′	10′	59 ′	

SIZE WF	5	6	7	8
GRAIN WEIGHT	160	185	210	240







COMPETITION SERIES

SPECIFICALLY DESIGNED TO MEET THE DEMANDS OF THE BEST ANGLERS AROUND THE WORLD

Cortland has developed an entire range of products dedicated to the best anglers who demand the highest level of performance on rivers and lakes. A complete offering of lake /reservoir lines has been finely tuned to complement any tactic you need to employ. From extreme distance in the FO-Tech lines to density compensated sinking lines with hang markers, we know you'll be better suited the next time you hit the water.



FO-TECH FLOAT



FLOATING

FRESHWATER

LINE LENGTH: 130ft



Ideal for fishing from a boat or bank angling when floating lines are needed. Head and running line color change ensures line control and promotes better shoot-ability.

- Extreme Distance
- Quick Loading
- High Floating

FRONT BODY BACK RUNNING LINE

WHITE / YELLOW

CORE: BRAIDED NYLON MULTIFILAMENT

SIZE WF	5/6	6/7	7/8
GRAIN WEIGHT	195	225	255

FO-TECH INTERMEDIATE



INTERMEDIATE / FLOATING

FRESHWATER

LINE LENGTH: 130ft



	BODY	BACK TAPER	RUNNING LINE	
4	34′	6′	86 [′]	

Built with an aggressive taper to load rods quickly in a boat or when angling from a bank. Perfect sink rate for fishing flies just under the surface at far distances.

- Extreme Distance
- Sink Rate 2-3 IPS
- Floating Running Line

SMOKE / YELLOW

SIZE WF	5/6	6/7	7/8
GRAIN WEIGHT	195	225	255





SINKING / INTERMEDIATE	FRESHWATER	LINE LENGTH: 130ft
	FO-Tech fly lines are built for fish surface. The aggressive taper des overall length gives you an ideal casts are needed.	sign and a 130ft
	 Extreme Distance Density Compensated 	
	BROWN / YELLOW FO-TECH TYPE 3	
FRONT BACK RUNNING	GRAY / YELLOW BLACK / FO-TECH TYPE 5 FO-TECH	YELLOW ITYPE 7
TAPER BODY TAPER LINE	CORE: BRAIDED NYLON MULTIFILAMENT	
	SIZE WF 5/6 6/7 7/8	
4′ 34′ 6′ 86′	GRAIN WEIGHT 195 225 255	

HOVER

HOVER) st 😤 🔀
HOVER	FRESHWATER	2			LINE LENGTH: 110ft
	there. The r	neutr ad to nsity Prese	al den ensur ntatio	sity lin e a cor	ne surface film and stay e is built on a long level nsistent presentation.
	LIGHT BR	Rown			
BACK RUNNING TIP TAPER LINE	CORE: BRAIDED) NYLON	MULTIFI	LAMENT	
	SIZE WF	5/6	6/7	7/8	
50´5´55´	GRAIN WEIGHT	195	225	255	

WORLD FAMOUS FISHING LINE

SLOW INTERMEDIATE



SLOW INTERMEDIATE

FRESHWATER

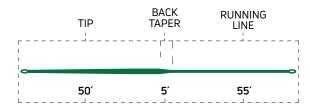
LINE LENGTH: 110ft



Features a long level taper head design and sinks at an ideal rate of 1 IPS. Built to fish flies just below the surface film.

- Sink Rate 1 IPS
- Distance Shooting
- Stealthy Presentations

GREEN



CORE: BRAIDED NYLON MULTIFILAMENT	•

SIZE WF	5/6	6/7	7/8
GRAIN WEIGHT	195	225	255

MEDIUM INTERMEDIATE





MEDIUM INTERMEDIATE

FRESHWATER

LINE LENGTH: 110ft



FRONT TAPER	BODY	BACK TAPER	RUNNING LINE	
		·		
12′	20′	12′	66′	

Medium Intermediate features hang markers at 14ft & 24ft. Hang markers indicate when it's a perfect time to hang your flies.

- Sink Rate 1.5-2 IPS
- Distance Shooting
- Hang Marker Indicators

OLIVE

SIZE WF	5/6	6/7	7/8
GRAIN WEIGHT	195	225	255

FAST INTERMEDIATE



FAST INTERMEDIATE

FRESHWATER

LINE LENGTH: 110ft



Fast Intermediate features hang markers at 14ft & 24ft. An aggressive density compensated taper design allows flies to achieve proper depths.

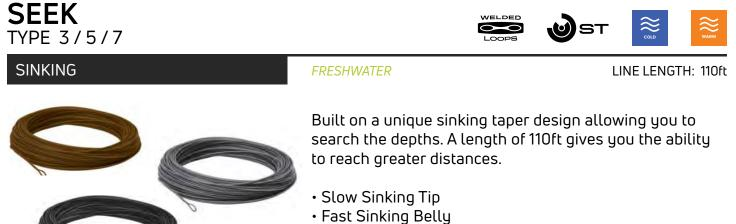
- Sink Rate 2-3 IPS
- Distance Shooting
- Hang Marker Indicators



FRONT	BODY	BACK	RUNNING	
TAPER	'	TAPER	LINE	
12'	20′	12'	66 ´	

CORE: BRAIDED NYLON MULTIFILAMENT

SIZE WF	5/6	6/7	7/8
GRAIN WEIGHT	195	225	255



	BODY	BACK TAPER	RUNNING LINE
	_		
10′	30 ′	<u> </u>	66´

BROWN SEEK TYPE 3



BLACK SEEK TYPE 7

CORE: BRAIDED NYLON MULTIFILAMENT

SIZE WF	5/6	6/7	7/8
GRAIN WEIGHT	195	225	255

WORLD FAMOUS FISHING LINE

LEVEL SINK TYPE 3/5/7/9



SINKING


FRESHWATER

LINE LENGTH: 110ft



Sinking, density compensated lake lines that are perfect for fishing the deepest water. Level Sink Type 3 / 5 / 7 feature hang markers at 14ft & 24ft.

- Distance Shooting
- Quick Loading
- Aggressive Taper



SIZE WF	5/6	6/7	7/8
GRAIN WEIGHT	195	225	255



TWO-HANDED SERIES

BUILT TO GRAB ANY SWITCH OR SPEY CASTER'S ATTENTION

Two-handed Series fly lines are designed to effortlessly execute Spey and Skagit style casts. Each line is built with harder, stiffer running lines to provide maximum shoot-ability.







COMPACT SWITCH



FLOATING

FRESHWATER

LINE LENGTH: 100ft



The Compact switch was designed to excel for all Skagit style casts. The compact head features a short front taper for turning over any size sink tip, weighted fly or nymph rig. A thin diameter running line coated in our Shooting Technology will reduce friction within your guides.

- Skagit Style Head
- Shooting Technology Running Line
- Easy Casting

FRONT BACK RUNNING BODY TAPER TAPER LINE L. T 2´ 75´ 3 20

LIME GREEN / IVORY

CORE: BRAIDED NYLON MULTIFILAMENT

SIZE WF	4	5	6	7	8
GRAIN WEIGHT	240	300	375	425	485

SHORT BELLY SPEY

FLOATING



 High Floating Quick Loading Easy Casting

FRONT BACK RUNNING TAPER BODY TAPER LINE 54´ 25′ 6′ 15′

FRESHWATER

LINE LENGTH: 100ft

Short Belly Spey line is the right choice for short (11 to 13ft) Spey rods.


LIGHT BLUE / BRIGHT ORANGE

	-	-	-	
GRAIN WEIGHT	450	500	550	625

MEDIUM BELLY SPEY



FLOATING	FRESHWATER	LINE LENGTH: 110ft
	Medium Belly Spey line is ideal for most (12 to 13ft) Spey rods.	midsized
	 High Floating Quick Loading Easy Casting 	
	MEDIUM BLUE / BRIGHT ORANGE	
FRONT BACK RUNNING TAPER BODY TAPER LINE	CORE: BRAIDED NYLON MULTIFILAMENT	
29' 17' 7' 57'	GRAIN WEIGHT 500 550 600 675	







SPECIALTY SERIES

UNIQUE TAPERS AND DENSITIES FOR THOSE THINKING OUTSIDE THE BOX

Specialty series fly lines are built for a variety of species in precise weight ranges and densities.



SPECIALTY SERIES **NEW PRODUCT PIKE MUSKY**



SINKING / INTERMEDIATE

FRESHWATER

LINE LENGTH: 100ft



Featuring a 30ft type 8 sinking head with Intermediate running line, each line is over weighted to load rods deep and generate maximum power to deliver large flies. A 15ft handling section and slightly over-sized running line aids in control and hook sets.

- X-Strong Core
- 30ft Type 8 Sinking head
- Intermediate Running Line

BLACK / OLIVE

CORE: BRAIDED NYLON MULTIFILAMENT

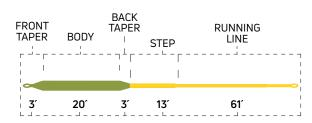
SIZE WF	8	9	10	11	12
GRAIN WEIGHT	240	280	330	380	450

COMPACT FLOAT

DOPS 🕅 🌒 ST 🌋

FLOATING





FRESHWATER / SALTWATER

LINE LENGTH: 100ft

Features a full floating short, compact, aggressive head design that loads deep and shoots an extreme amount of line with minimal false casts.

- Loads Quick
- Powerful Taper
- Slick and Supple

GREEN / YELLOW

SIZE WF	5/6	6/7	7/8	9/10	11/12
GRAIN WEIGHT	200	240	275	350	425

COMPACT INTERMEDIATE





INTERMEDIATE / FLOATING

FRESHWATER / SALTWATER

LINE LENGTH: 100ft



Our Compact Intermediate is the most versatile intermediate line we offer. An ideal fly line for a wide variety of temperatures and species such as stripers, musky and smallmouth bass. The full clear 26 foot Intermediate head loads quickly and effortlessly shoots a variety of flies.

ST

- Fast Loading
- Temperature Versatility
- 26ft Clear Intermediate Head

	BODY	BACK TAPER	STEP 	RUNNING LINE
3 ′	20 ′	3 ′	13′	61′

CLEAR / LIGHT BLUE

CORE: MONOFILAMENT

SIZE WF	5/6	6/7	7/8	9/10	11/12
GRAIN WEIGHT	200	240	275	350	425

HX

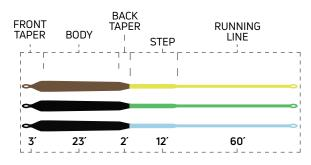
COMPACT SINK

SINKING / INTERMEDIATE

FRESHWATER / SALTWATER

LINE LENGTH: 100ft





The world's most versatile sinking lines that are rated for all temperature conditions. A 28 foot sinking head, paired with an intermediate, low friction running line that will keep your fly down in the zone. An ideal line for musky, stripers, trout and bass in deep waters.

ST

- Quick Loading Sinking Head
- Slick and Supple
- Temperature Versatility



BROWN / ELECTRIC YELLOW SINK TYPE 3



BLACK / ELECTRIC GREEN SINK TYPE 6 BLACK / LIGHT BLUE SINK TYPE 9

CORE: MONOFILAMENT

SIZE WF	5/6	6/7	7/8	9/10	11/12
GRAIN WEIGHT	200	240	275	350	425

WORLD FAMOUS FISHING LINE

BASS



FLOATING

FLOATING

FRESHWATER

LINE LENGTH: 100ft



Bass taper is built with an aggressive short taper profile to deliver large flies with ease. The two color profile is perfect when identifying load points for maximum distance.

7

210

8

240

9

280

- Short Aggressive Taper
- Easily Casts Large Flies
- High Floating

FRONT BACK RUNNING TAPER LINE ORANGE / WHITE

RUNNING LINE	CORE: MONOFILAMENT			
	SIZE WF	5	6	
70′	GRAIN WEIGHT	160	185	

SALMON STEELHEAD

LINE LENGTH: 100ft



FRONT TAPER BODY TAPER RUNNING LINE 6' 34' 25' 35' FRESHWATER

Salmon Steelhead is a long belly taper design that roll casts and mends easily. The short front taper and over-weighted head is perfect for turning over indicators, streamers, nymph rigs and bombers.

- 65ft Head Length
- Aggressive Front Taper
- High Floating



SIZE WF	6	7	8	9	10
GRAIN WEIGHT	185	210	240	280	330

QUICK DESCENT 15



SINKING / FLOATING	FRESHWATER / SALTWATER	LINE LENGTH: 100ft
	Quick Descent 15 lines are designed t choice for getting down deep quickly.	
	• 15ft Sinking Tip • Type 6 Sink Rate	
	BLACK / BRIGHT GREEN QD 15 - 200gr	
FRONT FRONT BACK RUNNING	BLACK / YELLOW BLACK / N QD 15 - 250gr QD 15 - 300	1EDIUM BLUE ^{Ogr}
	CORE: BRAIDED NYLON MULTIFILAMENT	
~	SIZE WF 5/6 7/8 8/9	
15´ 6´ 23´ 6´ 50´	GRAIN WEIGHT 200 250 300	

QUICK DESCENT 24

SINKING / FLOATING

WELDE 0 ST

 Type 6 Sink Rate BLACK / ORANGE QD 24 - 250gr BACK LEVEL TAPER RUNNING TIP LINE BODY ! L I 24′ 5′ 3′ 68´

FRESHWATER / SALTWATER LINE LENGTH: 100ft

Quick Descent 24 lines are designed to be the perfect choice for getting down deep quickly.

- 24ft Sinking Tip

BLACK / OLIVE GREEN QD 24 - 200gr

BLACK / YELLOW QD 24 - 300gr

CORE: BRAIDED NYLON MULTIFILAMENT

SIZE WF	5/6	7/8	8/9
GRAIN WEIGHT	200	250	300

CAMO TIP 7



INTERMEDIATE / FLOATING



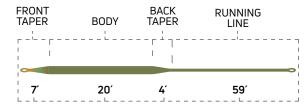
LINE LENGTH: 90ft



Camo Tip 7 is designed to be fished in the top two feet of water over weed beds and along shorelines.

- 7ft Clear Camo Intermediate Tip
- Floating Running Line
- Easy Handling





CORE: MONOFILAMENT

SIZE WF	5	6	7
GRAIN WEIGHT	140	160	185

RUNNING LINE

FLOATING



LINE LENGTH: 100ft



Ideal for chuck and duck style fishing and nymphing. Built on a braided nylon multifilament core that resists tangling when retrieved.

- Dual Welded Loops
- High Floating
- Level Line

FRESHWATER

LEVEL



CORE: BRAIDED NYLON MULTIFILAMENT

NEW PRODUCT GHOST TIP 3 / 5 / 15



INTERMEDIATE / FLOATING

FRESHWATER / SALTWATER

LINE LENGTH: 90ft



The Intermediate Ghost Tip collection of lines are ideal for stillwater applications, swinging wet flies, and streamer fishing in rivers or streams. The perfect choice of lines for fishing just below surface film or in shallow water.


- 3ft / 5ft / 15ft Clear Intermediate Tip
- High Floating Running Line
- Easy Handling

FRONT TAPER	BODY	BACK TAPER	RUNNING LINE
5′	27′	5′	53′

CLEAR / MINT GREEN

CORE: MONOFILAMENT

SIZE WF GHOST TIP 3ft	5	6	7	8	-	-
SIZE WF GHOST TIP 5ft	5	6	7	8	-	-
SIZE WF GHOST TIP 15ft	5	6	7	8	9	10
GRAIN WEIGHT	140	160	185	210	240	280



TROPIC PLUS SERIES

DESIGNED TO DELIVER THE BEST PERFORMANCE IN TROPIC CONDITIONS

Tropic Plus Series fly lines are treated with specially formulated primers for optimum adhesion and stiffness. The hard, durable surface coating allows these lines to shoot well and stay both stiff and slick in the hottest tropical conditions. Highly abrasion resistant, with unique taper profiles for each fly fishing application.







TROPIC PLUS SERIES **NEW** PRODUCT TARPON



FLOATING

SALTWATER

LINE LENGTH: 100ft



The Tropic Plus Series Tarpon features our slick-hard Tropic Plus coating paired with a strong monofilament core that resists tangling and withstands blistering heat. The elongated rear taper and short front taper are ideal for quick changes in line direction and positive turn over.

- High Floating
- Slick Hard Finish
- Dual Welded Loops

FRONT TAPER - BODY 	BACK TAPER	RUNNING LINE
3′7′	31′	59 [°]

AQUA GREEN / SAND

CURE: MUNU	FILAMEI	NI				
SIZE WF	7	8	9	10	11	12
GRAIN WEIGHT	185	210	240	280	330	380

REDFISH

FLOATING



SALTWATER

LINE LENGTH: 100ft



Tropic Plus Redfish Line is built to load rods quick and turn over large or heavy fly patterns. The Tropic Plus coating keeps the line hard and slick in hot weather for maximum shoot-ability.

- Short Aggressive Taper
- Hard Tropic Coating
- Quick Loading

FRONT BACK RUNNING BODY TAPER TAPER LINF **21**′ 5′ 70'

SEAFOAM GREEN / TAN

CORE: MONOFILAMENT

SIZE WF	6	7	8	9	10
GRAIN WEIGHT	170	200	225	260	305

4

ALL PURPOSE TAPER

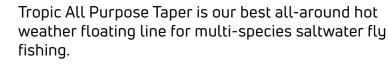


FLOATING



SALTWATER

LINE LENGTH: 100ft



- Smooth Casting
- High Floating
- All Purpose Taper

SAND / BLUE

FRONT TAPER	BODY	BACK TAPER	RUNNING LINE
	·		<u></u>
7	27′	7 ′	59´

CORE: MONOFILAMENT

SIZE WF	6	7	8	9	10	11	12
GRAIN WEIGHT	160	185	210	240	280	330	380

BONEFISH





FLOATING

SALTWATER

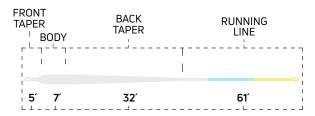
LINE LENGTH: 105ft



The Bonefish line features an aggressive taper that loads rods easily for close shots. Elongated rear taper provides excellent loop control when you need to carry line for long range targets.

- Aggressive Front Taper
- Smooth Casting
- Highly Accurate

WHITE / SKY BLUE / PALE YELLOW



CORE: MONOFILAMENT

SIZE WF	6	7	8	9
GRAIN WEIGHT	160	185	210	240

WORLD FAMOUS FISHING LINE



FLOATING

SALTWATER

LINE LENGTH: 100ft

 Features Grip Set (GS) technology and a super durable braided nylon multifilament core.
 Fifty Pound Plus Core

- High Floating
- Grip Set Running Line

LIGHT BLUE / YELLOW

FRONT TAPER BODY	BACK TAPER	RUNNING LINE
3′7′	31′	59′

CORE: BRAIDED NYLON MULTIFILAMENT

SIZE WF	11	12	13	
GRAIN WEIGHT	330	380	450	

BILLFISH INTERMEDIATE





INTERMEDIATE / FLOATING

SALTWATER

LINE LENGTH: 65ft



Features a 9ft clear intermediate tip to allow the use of shorter leaders without spooking fish.

- Tropic Plus Coating
- Heavy Monofilament Core
- 9ft Clear Intermediate Tip

FRONT BODY TAPER LINE

CLEAR / CHARTREUSE

CORE: MONOFILAMENT							
SIZE WF	13	14	15				
GRAIN WEIGHT	430	480	530				

BILLFISH SINKING



SINKING / FLOATING

SALTWATER

LINE LENGTH: 90ft



30ft heavy sinking head with a bright orange tip to track your fly through the prop wash. Fifty pound braided nylon core gives you extreme stopping power.

- Hi-Vis Tip
- 30ft Type 6 Sinking Head

CORE: BRAIDED NYLON MULTIFILAMENT

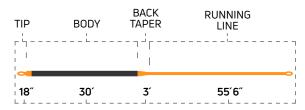
600

Fifty Pound Plus Core

ORANGE / BLACK

GRAIN

WEIGHT



SIZE WF 13-15

INTERMEDIATE





INTERMEDIATE



LINE LENGTH: 90ft



Super-slow sinking, thin-diameter line that excels in windy conditions where a slim profile provides a casting advantage.

- Full Intermediate
- Easy Casting
- Tropic Plus Coating

SMOKE

	BODY	BACK TAPER	RUNNING LINE	
7′	27′	7′	49 ′	

SIZE WF	8	9	10	11	12
GRAIN WEIGHT	210	240	280	330	380

TROPIC COMPACT



FLOATING

SALTWATER

LINE LENGTH: 100ft



Ideal for throwing large air resistant flies or punching a cast into the wind. Tropic Plus Compact stays slick and hard in extreme heat.

- Aggressive Short Head
- High Floating
- Grip Set And Shooting Technology

PALE YELLOW / AQUA BLUE

FRONT TAPER RUNNING TAPER BODY STEP LINE

CORE: BRAIDED NYLON MULTIFILAMENT

SIZE WF	5/6	6/7	7/8	9/10	11/12
GRAIN WEIGHT	200	240	275	350	425

HI-VIS FLIP

FLOATING



LINE LENGTH: 100ft



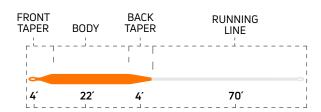
Designed by the legendary Flip Pallot, the Hi-Vis Flip fly line is highly visible and excels in both short and long-range casts.

Highly Visible

SALTWATER

- Loads Quickly
- Short Belly Taper

HI-VIS ORANGE / WHITE



CORE: MONOFILAMENT

SIZE WF	6	7	8	9	10	11
GRAIN WEIGHT	185	210	240	280	330	380

NEW SIZE GHOST TIP 9 / 15

INTERMEDIATE / FLOATING

		WARM	TROPICAL
--	--	------	----------

	6		10	
	BC)DY ¦	BACK TAPER	RUNNING LINE
, 7	2	7 ′	7 ′	49´
	BODY 	BACK TAPER	RI	JNNING LINE

SALTWATER

LINE LENGTH: 90ft

Tropic Plus Ghost Tip is the go-to line for stealthy presentations in shallow saltwater. An ideal line for tarpon, permit, and fishing in heavy currents.

- 9ft / 15ft Clear Intermediate Tip
- High Floating Running Line
- Tropic Plus Coating

CLEAR / SAND 9ft TIP CORE: MONOFILAMENT

SIZE WF GHOST TIP 9ft	7	8	9	10	11	12	13
SIZE WF GHOST TIP 15ft	-	-	-	10	11	12	13
GRAIN WEIGHT	185	210	240	280	330	380	450

HEAVY SINK

18´

3´

SINKING / INTERMEDIATE

6′

63´



SALTWATER

LINE LENGTH: 100ft



	BODY	BACK TAPER	RUNNING LINE	
2′	25′	3′	70′	

Built with a stiff tropic jacket and a highly abrasion resistant fifty pound core. Features a 30ft fast sinking head paired with a super slick intermediate running line.

- 30ft Sinking Head
- Intermediate Running Line
- Fifty Pound Plus Core

BLACK / SMOKE

CORE: BRAIDED NYLON MULTIFILAMENT

GRAIN WEIGHT **400 450 500**





COLD SALT SERIES

YOUR NEW FAVORITE WINTER JACKET

Designed to handle the abuse of saltwater yet supple enough to deliver flies in the coldest conditions.



REDFISH



FLOATING

SALTWATER

LINE LENGTH: 100ft



Cold Salt Redfish line is built using a braided nylon multifilament core to remain supple in cold conditions. The short aggressive taper design is ideal for presenting large or weighted fly patterns with minimal effort.

- Short Aggressive Taper
- Supple Coating
- Quick Loading

AQUA GREEN /SKYBLUE

CORE: BRAIDED NYLON MULTIFILAMENT

	BODY	BACK TAPER	RUNNING LINE
'4 '	21 ′	5´	70 ′

SIZE WF	6	7	8	9	10
GRAIN WEIGHT	170	200	225	260	305





LIQUID CRYSTAL SERIES

PROVEN AND DESIRED BY THE HARDCORE SALTWATER ANGLERS

Liquid Crystal Series fly lines are virtually invisible in the water as they are made by extruding a proprietary blend of clear polyethylene and advanced copolymers over a monofilament core. The hard PE+ coating has a super-smooth finish with an exceptionally low coefficient of friction so it shoots faster and farther. The coating is permanently fused to the monofilament core so there is no line stretch – for unequalled strike detection and instantaneous hooksets.







GUIDE

FLOATING

SALTWATER

LINE LENGTH: 100ft



The Liquid Crystal Series Guide taper is our slickest, most versatile tropic floating line for extreme heat. A half line size heavy, this taper matches modern action rods perfectly to deliver short and long range casts. An extended back taper allows for fast line pick up for when the fish are on the move.

- Minimal Line Stretch
- Extra Hard Finish
- Aggressive Taper
- Highly visible seafoam green

SEAFOAM

CORE: MONOFILAMENT

		BACK TAPER	RUNNING LINE
. 3′	6 ′	29′	62´

SIZE WF	5	6	7	8	9	10	11	12	13
GRAIN WEIGHT	150	170	200	225	260	305	355	415	475

FLATS TAPER

FLOATING



SALTWATER

LINE LENGTH: 100ft



	BODY	 I	BACK TAPER	F I	RUNNING LINE	
6	14´		26 ′		54´	

The Liquid Crystal Series Flats Taper is one of the toughest, advanced tropic lines on the market. Virtually invisible, this line will allow you to approach finicky flats species with a level of stealth in shallow, clear water. The Hard PE coating remains slick and hard for long days on the flats.

- Slick Shooting
- Minimal Line Stretch
- Full Clear Floating
- Available in Sky Blue

SKY BLUE	CLEAR

CORE: MONOFILAMENT

SIZE WF	5	6	7	8	9
GRAIN WEIGHT	140	160	185	210	240

TARPON TAPER



FLOATING

SALTWATER

LINE LENGTH: 100ft



The Liquid Crystal Series Tarpon Taper is our highest performing Tarpon line. The full clear color will allow you to present your fly accurately into schools of tarpon without spooking the few "willing" fish. The PE+ jacket material combined with a permanently fused core allows for instantaneous hooksets and detection. The Tarpon Taper is trusted by the most dedicated tournament Tarpon anglers around the world.

SKY BLUE


• Slick Shooting

CLEAR

- Minimal Line Stretch
- Full Clear Floating
- Available in Sky Blue

FRONT TAPER - BODY 	BACK TAPER	RUNNING LINE
		0
3′7′	31′	59′

CORE: MONO	OFILAMEI	NT			
	_	1			_
SIZE WF	10	11	12	13	
GRAIN WEIGHT	280	330	380	450	-



CLASSIC SERIES

TRIED AND TRUE, THESE LINES ARE BUILT TO LAST

In 1915 Cortland Line began manufacturing the first "tapered" fly lines. Then in 1953 Cortland introduced the 333 fly line series, and in 1962 the 444 series. Our fly lines are still manufactured and hand inspected in Cortland, New York with the latest advancements in fly line technology. Styled after our fly line boxes of the 1920's-30's, the Classic Series pays respect to our history.







444 PEACH



FRONT

TAPER

8′

TAPER

8′



LINE LENGTH: 90ft



BACK

TAPER

4′

BODY

74′

1

BODY

20'

RUNNING

LINE

58'

8′

One of the all-time classics, our Peach line has set a standard for durability and all-around performance for over 50 years. Great for dry fly fishing, nymphing and throwing small streamers. This line is offered in a Weight Forward or Double Taper.

Easy Casting

FRESHWATER

- Ultra Supple
- High Floating

PEACH

CORE: BRAIDED NYLON MULTIFILAMENT

SIZE WF	3	4	5	6	7	8	9
SIZE DT	3	4	5	6	7	8	9
GRAIN WEIGHT	100	120	140	160	185	210	240

NEW SIZE 444 SYLK

444 FLY LINE

FLOATING



	BODY	BACK TAPER 	RUNNING LINE
10′	24 ′	3′	53´
TAPER		BODY	TAPER
12′		66´ 	12′

FRESHWATER

Cortland's 444 Sylk is the first modern line designed for fine bamboo rods. The long front taper delicately presents flies on the water with minimal surface disturbance. Available in a Weight Forward or Double Taper.

- Ultra Supple
- Ultrathin Diameter
- Color of Natural Oiled Silk

MUSTARD

CORE: BRAIDED NYLON MULTIFILAMENT

SIZE WF	2	3	4	5	6	7	8
SIZE DT	2	3	4	5	6	-	-
GRAIN WEIGHT	80	100	120	140	160	185	210

LINE LENGTH: 90ft

WWW.CORTLANDLINE.COM

4	4	4	SL

444 FLY LINE

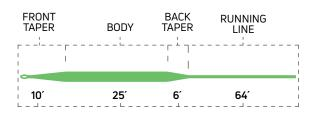




FRESHWATER

LINE LENGTH: 105ft





MODERN TROUT 444 FLY LINE

FLOATING

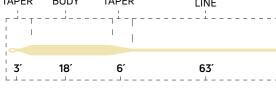


	BODY	BACK TAPER	RUNNING LINE
7	16 ´	25′	42'

TROPIC ALL PURPOSE 444 FLY LINE

FLOATING





Cortland's SL (specialized line) has remained a staple versatile trout line for over 40 years. The mint green color is highly visible and effortlessly casts a variety of trout rigs. Designed for those anglers that require accurate distance casting.

MINT GREEN

CORE: BRAIDED NYLON MULTIFILAMENT

SIZE WF	3	4	5	6	7	8	9
GRAIN WEIGHT	100	120	140	160	185	210	240



FRESHWATER

LINE LENGTH: 90ft

The Modern Trout was designed for complete trout versatility. The short front taper will turn over nymph rigs, streamers and dry flies, while the extended back taper increases line control and makes for quick line pick up. Available in two colors.

ORANGE

CORE: BRAIDED NYLON MULTIFILAMENT	

SIZE WF	3	4	5	6
GRAIN WEIGHT	110	130	150	170



FRESHWATER / SALTWATER

MOSS GREEN

LINE LENGTH: 90ft

Cortland's 444 Tropic All Purpose was designed to remain slick in the blistering heat with a hard monofilament core and extra durable finish. A short, aggressive taper will power your flies through heavy winds.

SAND

CORE: MONOFILAMENT

SIZE WF	5	6	7	8	9	10	11	12
GRAIN WEIGHT	140	160	185	210	240	280	330	380

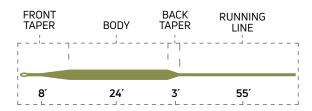
WORLD FAMOUS FISHING LINE

SPRING CREEK

444 FLY LINE

FLOATING





BIG SHOT

444 FLY LINE

FLOATING



	BODY 	BACK TAPER	RUNNING LINE	
' 3′ ∟_∟	16′ 	7 ′	64´ 	

FULL SINKING TYPE 3 444 FLY LINE

FULL SINKING



FRESHWATER

LINE LENGTH: 90ft

444 Spring Creek remains supple in the coldest conditions. The dark olive color eliminates line flash for the spookiest trout in clear spring creeks and small streams.



CORE: BRAIDED NYLON MULTIFILAMENT

SIZE WF	2	3	4	5	6
GRAIN WEIGHT	80	100	120	140	160



LINE LENGTH: 90ft

FRESHWATER

The Big Shot was designed for punching large flies through the wind and comfortably turning over heavy tandem nymph rigs. This line features a slick coating with an aggressive taper design allowing for minimal false casts.

SKY BLUE

CORE: BRAIDED NYLON MULTIFILAMENT

SIZE WF	5	6	7	8	9
GRAIN WEIGHT	160	185	210	240	280



FRESHWATER

LINE LENGTH: 90ft

Cortland's Full Sinking Type 3 features a slick coating that will sink at a rate of 3-4 Inches Per Second. Great for subsurface tactics in lake and river applications.



CORE: BRAIDED NYLON MULTIFILAMENT

SIZE WF	4	5	6	7	8	9
GRAIN WEIGHT	120	140	160	185	210	240



FULL SINKING TYPE 6

444 FLY LINE

FULL SINKING



FRESHWATER

LINE LENGTH: 90ft

Cortland's Full Sinking Type 6 sinks at a rate of 6-7 Inches Per Second. An easy handling sinking line that will get your fly down fast and effectively.

WELDED \mathbf{O}

LOOF

BLACK

CORE: BRAIDED NYLON MULTIFILAMENT

SIZE WF	5	6	7	8
GRAIN WEIGHT	140	160	185	210

SINK TIP TYPE 3

SINKING / FLOATING

20'

SINK TIP TYPE 6

SINKING / FLOATING

BODY

20

444 FLY LINE

8

FRONT

TAPER

8′

444 FLY LINE

BODY	BACK TAPER	RUNNING LINE

4′

58'

RUNNING

LINE

58´

WELDED

FRESHWATER

The Sink Tip Type 3 features a 10 foot integrated sink tip rated at 3-4 inches per second. The sink tip drags flies down into the feeding zone, while the slick peach colored floating running line is supple and easy to cast.



CORE: BRAIDED NYLON MULTIFILAMENT

SIZE WF	4	5	6	7	8	9
GRAIN WEIGHT	120	140	160	185	210	240



FRESHWATER

LINE LENGTH: 90ft

The Sink Tip type 6 features a 10 foot integrated sink tip rated at 6-7 inches per second. The Mint Green floating body helps easily track the depth of your fly in the water. This line is supple and easy casting.

BLACK / MINT GREEN

CORE: BRAIDED NYLON MULTIFILAMENT

SIZE WF	4	5	6	7	8	9
GRAIN WEIGHT	120	140	160	185	210	240

WORLD FAMOUS FISHING LINE

BACK

TAPER

4





LINE LENGTH: 90ft

CLEAR CAMO INTERMEDIATE

444 FLY LINE

INTERMEDIATE





FRONT TAPER	BODY	BACK TAPER	RUNNING LINE
6´	7 ′	28 ′	49 ′

CLEAR INTERMEDIATE 444 FLY LINE


INTERMEDIATE



	BODY	BACK TAPER	RUNNING LINE
6 ′	7 ′	28′	49 ′

INTERMEDIATE 444 FLY LINE

INTERMEDIATE



ICE BLUE

CORE: BRAIDED NYLON MULTIFILAMENT

SIZE WF	5	6	7	8
GRAIN WEIGHT	140	160	185	210

LINE LENGTH: 90ft

WELDED

The Clear Camo line disguises itself extremely well in a variety of different water types. While the intermediate sink rate of 1.5-2 inches per second brings your fly into the feeding zone. This line is guick shooting and remains supple in cold conditions.

CLEAR CAMO

CORE: MONOFILAMENT

SIZE WF	4	5	6	7	8	9	10	11	12
GRAIN WEIGHT	120	140	160	185	210	240	280	330	380



FRESHWATER / SALTWATER

LINE LENGTH: 90ft

The Clear Intermediate was designed for fishing clear, pressured bodies of water. The transparent body remains virtually invisible in clear water providing an effective way to approach the spookiest fish feeding under the surface. Features a sink rate of 1.5-2 inches per second.

CLEAR

CORE: MONOFILAMENT

SIZE WF	4	5	6	7	8	9	10	11	12
GRAIN WEIGHT	120	140	160	185	210	240	280	330	380



FRESHWATER / SALTWATER

LINE LENGTH: 90ft

The 444 Ice Blue Intermediate features an overall thin diameter with a braided nylon multifilament core that remains supple in the coldest conditions. This line features a sink rate of 1.5-2 inches per second.


WWW.CORTLANDLINE.COM



333 TROUT / ALL PURPOSE

333 FLY LINE

FLOATING



NEW PRODUCT

333 DOUBLE TAPER

333 FLY LINE

FLOATING



TAPER 74′ 8′ 8′

FRESHWATER

- High-Floating
- All Purpose
- Modified Long-Belly Taper



CORE: BRAIDED NYLON MULTIFILAMENT

SIZE WF	3	4	5	6	7	8	9	10
GRAIN WEIGHT	100	120	140	160	185	210	240	280



LINE LENGTH: 90ft

FRESHWATER

- Supple
- Double Taper
- High Floating



CORE: BRAIDED NYLON MULTIFILAMENT


SIZE WF	3	4	5	6
GRAIN WEIGHT	100	120	140	160

NEW PRODUCT

333 SINK TIP

333 FLY LINE

SINKING / FLOATING



FRESHWATER

- Supple
- 10ft Type 2 Sinking Tip
- Floating running line



CHARCOAL / MINT GREEN

CORE: BRAIDED NYLON MULTIFILAMENT

SIZE WF	4	5	6	7
GRAIN WEIGHT	120	140	160	185

LINE LENGTH: 90ft




LINE LENGTH: 90ft

333 FULL SINKING TYPE 3

333 FLY LINE

FULL SINKING



FRESHWATER / SALTWATER

- Ideal for Fishing at Moderate Depths
- Great Trolling Line with a Steady Drop
- Perfect Presentation to Suspended Fish

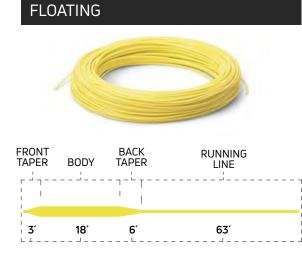
BROWN

CORE: BRAIDED NYLON MULTIFILAMENT

SIZE WF	5	6	7	8	9
GRAIN WEIGHT	140	160	185	210	240

333 SALTWATER FLOATING

333 FLY LINE



SALTWATER

- Stiff PVC Coating
- Easy Casting
- Accurately Casts Larger Flies

YELLOW

CORE: MONOFILAMENT

SIZE WF	7	8	9	10
GRAIN WEIGHT	185	210	240	280





LINE LENGTH: 90ft





ULTRA PREMIUM FLUOROCARBON TIPPET





With extensive research, development and field testing, we are proud to announce the most premium Fluorocarbon Tippet offering on the market. This tippet is formulated with a "Top Secret" blend giving it the perfect balance of knot strength, suppleness and abrasion resistance.

LENGTHS: 30yd | 100yd

SIZE	03X	02X	01X	OX	1X	2X	3X	4X	5X	6X	7X	8X
BREAK STRENGTH	24.7 ι ϧ	19.6њ	17.Зเь	15.9њ	12.9 เb	10.9เь	9.6 lb	8.4 lb	5.7 ιь	3.9lb	2.9 ιь	1.9 њ









FLUOROCARBON

Fluorocarbon tippet provides high strength and abrasion resistance, low underwater visibility and excellent knot strength for fishing in situations where extreme stealth is required.

LENGTHS: 30yd

SIZE	OX	1X	2X	3X	4X	5X	6X	7X
BREAK STRENGTH	12 ιь	10њ	9њ	7ιь	5.5lb	4.5lb	3.1 њ	2ιь



NYLON TIPPET

Copolymer Nylon Tippet is super-strong and highly abrasion resistant. The high tensile strength, controlled stretch and smooth finish are a perfect combination, providing more suppleness with outstanding knot strength.

LENGTHS: 50yd | 100yd

SIZE	OX	1X	2X	3X	4X	5X	6X	7X
BREAK STRENGTH	1 8.8 lb	15.5њ	1 2.9 ιь	9.8lb	8.4lb	6ιь	4.2lb	2.8 lb



SUPER SUPPLE NYLON TIPPET

Cortland's Super Supple Nylon tippet is the ideal material for delicate presentations and small flies. The supple nylon material provides superior knot strength and a controlled stretch for ultimate forgiveness when fighting big fish.

LENGTHS: 30yd

SIZE	3X	4X	5X	6X	7X
BREAK STRENGTH	8.8 lb	7.2เь	4.8 lb	3.7ь	2.6 lb





FLUOROCARBON TAPERED LEADER

Fluorocarbon Leaders are built to be virtually invisible under water and have incredible knot strength. Elongated taper design allows for more positive turnover and less wind knots.

LENGTHS: 9ft

SIZE	ОХ	1X	2X	3X	4X	5X	6X	7X
BREAK STRENGTH	12.5เь	10.1њ	8.5lb	7.1 เь	5.3lb	4.5lb	3.2 lb	2.5lb

NEW SIZES NYLON TAPERED LEADER

Nylon Leaders are extruded from high-tenacity copolymers for an exceptional blend of abrasion resistance and knot strength. The supple nylon material ensures flies are presented delicately.

2 PACK: 7.5ft, 9ft, 12ft 1 PACK: 15ft

LENGTHS: 7.5ft | 9ft | 12ft | 15ft

SIZE	OX	1X	2X	3X	4X	5X	6X	7X
BREAK STRENGTH	15.9 ιь	13เь	10.2ıb	8.6 lb	7.2 เь	5.4lb	3.9 ιь	2.5 ւ թ

NEW LENGTH SALTWATER NYLON TAPERED LEADER

Made from premium medium stiff nylon material for the best combination of knot strength and abrasion resistance. Built with a pre-tied perfection loop for easy rigging.

LENGTHS: 7.5ft | 9ft | 12ft

LB TEST	8ιь	10њ	1 2 ιь	16њ	20เь
DIAMETER	.011in	.012in	.014in	.015in	.017in







NEW PRODUCT BASS NYLON TAPERED LEADER

Designed with a stiff butt section to carry maximum energy from the fly line to the fly. A highly abrasion resistant nylon material is used for fishing heavy weed beds and docks. A slightly oversized tip diameter ensures better knot strength with larger hook sizes.

LENGTHS: 7.5ft

LB TEST	8 lb	10ь	1 2 ιь	16 เь	2 0 ιь
DIAMETER	.011in	.012in	.014in	.015in	.017in

NEW PRODUCT SALMON STEELHEAD NYLON TAPERED LEADER

An aggressive taper design creates better turn-over when fishing indicators, streamers, egg patterns or when paired with split shot. A medium-stiff, abrasion resistant nylon leader retains less memory and allows anglers to fish around sharp rocks and heavy cover.

LENGTHS: 7.5ft | 9ft

LB TEST	6ιь	8 lb	10ів	12 ιь	16 њ
DIAMETER	.009in	.011in	.012in	.014in	.015in



.012in

10іь








Cortland offers a lineup of Indicator Monofilament intended to help you build visible leaders, which help with strike detection.

FOUR COLOR OPTIONS: TRIICOLOR (PINK/BLACK/CHARTREUSE), BICOLOR (RED/YELLOW), YELLOW AND WHITE

LENGTHS: 50ft

LB TEST	6.Зіь	7.2เь	8ь	9њ	10.5ıb	11.8 њ	1 2.4 ιь	13.9เь
DIAMETER	.007in	.008in	.009in	.010in	.011in	.012in	.013in	.014in



WWW.CORTLANDLINE.COM









Fluorocarbon Leader Material incorporates a glass smooth, virtually invisible finish with superior knot strength and abrasion resistance. This proprietary blend of fluorocarbon is designed specifically for the demands of hardcore anglers and the species they pursue.



LENGTHS: 30yd | 100yd

LB TEST	6ιь	8ιь	10ів	12 ιь	16ւь	2 0 เь	25เь	30њ	40ıb	50ıb	60ıb	80ıb	100ιь
DIAMETER	.007in	.009in	.011in	.012in	.014in	.015in	.018in	.021in	.024in	.025in	.029in	.035in	.041in

LARGER FLUOROCARBON SIZES

AVAILABLE	IN 30yds	

LB TEST	130ь	150њ	180њ	200lb
DIAMETER	.044in	.050in	.058in	.062in

MONOFILAMENT LEADER MATERIAL

Monofilament Leader Material has the perfect balance of knot strength, suppleness, durability and abrasion resistance.



LENGTHS: 50yd

LB TEST	4lb	6ιь	8ιь	10ів	1 2 ιь	16เь	2 0 ιь	30њ	40ıb	50њ	60њ	80ıb	100เь
DIAMETER	.007in	.009in	.010in	.012in	.013in	.017in	.018in	.020in	.023in	.027in	.029in	.034in	.037in



NEW SIZE **EURO NYMPH** LEADER MATERIAL

Euro Nymph Leader material is a camoflauge colored nylon featuring a super-slick finish. A perfect blend between stiffness and suppleness allows you to deliver heavy tungsten fly patterns with ease while remaining memory free in your hands. Perfect for building Nymph rigs and tapering your own dry fly or dry dropper leaders.

LENGTHS: 50yd | 40yd(only for 30lb)

LB TEST	6ιь	8ів	10ів	1 2 เь	14lb	17ь	2 0 ւь	30ιь
DIAMETER	.008in	.010in	.012in	.013in	.014in	.015in	.017in	.022in

TIE-ABLE STAINLESS STEEL LEADER MATERIAL

Tie-able Stainless Steel is a supple, nylon-coated, 1x19 construction stainless steel leader material that knots easily but is tough enough to stand up to the sharpest teeth. Cortland's Tie-able Stainless Steel is for every size and shape of toothy species, from northern pike and musky to bluefish.

LENGTHS: 15ft

LB TEST	10ів	15њ	2 0 ιь	35lb	50њ
DIAMETER	.012in	.015in	.017in	.021in	.025in

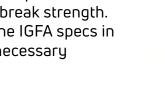
IGFA LEADER MATERIAL

IGFA Leader Material is designed to have the perfect blend of stiffness and diameter in relation to its break strength. This material is formulated to fall within the IGFA specs in each class size while maintaining all the necessary performance characteristics.

LENGTHS: 30yd

LB TEST	4іь	6ιь	8ιь	12 ιь	16เь	20ιь
DIAMETER	.007in	.009in	.011in	.013in	.015in	.017in









TIE-ABLE STAINLESS STEEL

EURO NYMPH

CRM

141b

MICRON BACKING

World famous for its tight, round braid, smooth low-friction finish and stretch-resistant performance, Micron is manufactured from premium Dacron fibers. Tangle-free and knots perfectly every time.





GEL SPUN BACKING

20lb

30lb

LB TEST

Cortland's Gel Spun backing is made from high-strength gel-spun fibers, braided to exact specifications. Tight, round braid allows you to pack a lot of backing onto small spools.

	YELLO	W		PINK	
	BLUE			WHITE	
LENGTHS: 300yd 3500yd					
LBT	EST	30іь	50ıb	80ıb	

NEW LENGTH SPLICEABLE HOLLOW CORE SUPERBRAID FLY LINE BACKING

Spliceable Hollow Core fly line backing is specifically designed to splice in fly lines for a knotless backing connection. Ideal for big game species such as Tuna, Marlin, Tarpon, and Giant Trevally. The 16 carrier Hollow Core construction provides extreme abrasion resistance yet remains incredibly smooth to the touch.







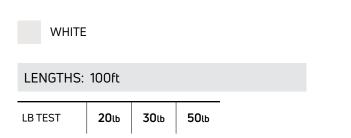
BRAIDED MONO

Braided Mono Looping material is perfect for those looking to build their own leader loops and "splice" fly lines. Ideal for loop to loop connections, sink tips, shooting heads and backing.

WHITE					
LENGTHS:	100ft				
LB TEST	20іь	30ь	50lb		

WAXED BRAIDED MONO SHOOTING LINE

Waxed Braided Mono - Features a unique coating for easy handling, low friction and added suppleness. Ideal for shooting and running lines.



NEW PRODUCT SINK TIP TYPE 3 / 6 SINK TIP EXTENSION

PVC coated level sink tips are built with a strong braided nylon multifilament core and dual loops for easy fly line and leader connections. Pair your sink tip on either a single hand or two handed floating line to get flies down in fast or deeper water.

IPS = INCHES PER SECOND

SINK RATE	TYPE 3 3-4IPS	TYPE 6 6-7IPS	TYPE 3 3-4IPS	TYPE 6 6-7IPS
LENGTH	5ft	5ft	10ft	10ft
GRAINS	40	40	80	80
BREAK STRENGTH	20เь	2 0 ւь	20เь	2 0 ιь

LENGTHS: 5ft | 10ft







TROLLING LINE

150ft overall line length with a Type 3 sink rate. The Level Trolling line can be used on rod sizes 5-8 weight. Braided nylon multifilament core keeps the line supple in cold water.

GRAY

LENGTHS: 150ft

LINE WEIGHT 5 - 8

LEVEL SINKING EXTENSION

Designed for shooting heads, trolling and sink-tips. The medium stiff mono core is ideal for stripping the PVC jacket and creating a loop for quick and easy tip, head and leader changes. Rated in Grains Per Foot (GPF) and Inches Per Second (IPS).



LENGTHS: 150ft | 500ft

LINE WEIGHT 6-7IPS (10GPF) 8-9IPS (15GPF) 10+IPS (20GPF)

6-7IPS (25GPF) - 50Ib CORE

TIPPET RINGS - 10PK

TIPPET & LEADER ACCESSORY

Tippet rings are made from high quality stainless steel and finished in stealthy nickel black. They are the perfect solution for super-fast rigging of leader to tippet connections. Strong and lightweight, perfect for dry fly, nymphing and streamer fishing.

SIZE	1mm	2 mm	3mm
------	-----	-------------	-----







FLY LINE CLEANER PADS - 5PK LUBRICATED PADS


The pre-soaked pads allow anglers to clean and dress their line in one application. Perfectly sized for the wade angler.



FLY LINE CLEANER LUBRICANT & PADS

Cortland's Fly Line Cleaner is offered in a 2oz bottle with dry pads, which is ideal for guides, captains and anglers looking to clean a lot of lines. The best silicone-based cleaning and dressing material available.





NEW PRODUCT GUIDE SERIES COMBO OUTFIT PERFORMANCE FLY FISHING OUTFITS

Cortland's Guide Series Combo Outfits were designed for maximum performance at an affordable price. Each size outfit gives anglers the ability to fish for a range of species and locations from high-mountain brook trout streams to steelhead rivers. Built using quality components and tested for long-term abuse.

- Weight Forward Fly Line with Welded Loop
- Nylon Tapered Leader
- Lightweight Graphite Fast Action 4 pc. Fly Rod

GUIDE SERIES FLY OUTFIT SPECS

LENGTH	FLY LINE WT	PIECES	
8ft	4	4	
9ft	5	4	
9ft	8	4	


- Mid Arbor Fly Reel
- Composite Design Center Disc Drag
- Durable Cordura Rod & Reel Carrier with Carrying Handle











CROWN REEL PERFORMANCE FLY REELS

Cortland's Crown series mid-arbor disc drag fly reel is machined from aircraft grade aluminum and hard anodized for corrosion resistance. The Crown Series fly reels incorporate a light-weight design while providing structural strength and durability. The center disc drag features a wide range of adjustment with low start up inertia for increased line protection. The counter weighted mid-arbor spool allows for increased line capacity and incorporates a locking knob for a tight tolerance. Easy change left/right retrieve. Available in two sizes from 3WT - 7WT. Cortland branded neoprene reel bag included.

- Machined and Anodized
- Over-sized Drag Knob
- Aircraft Grade Aluminum
- Center Disc Drag
- Mid Arbor Spool Design
- Wide Drag Range
- Left/Right Retrieve
- Neoprene Reel Bag

CROWN REEL SPECS

FLY LINE WT	DIA.	WEIGHT(oz)	SPOOL
3-5	3 3/16″	4.6	MID ARBOR
5-7	3 7/16″	4.8	MID ARBOR

3 | 5 CROWN REEL CAPACITIES

FLY LINE	+	FLY LINE BACKING
WF3F (90')	+	220yds 20lb MICRON
WF4F (90')	+	200yds 20lb MICRON
WF5F (90')	+	180yds 201b MICRON
.022" DT BRAID CORE	+	225yds 20lb MICRON

5 7 CROWN REEL CAPACITIES

FLY LINE	+	FLY LINE BACKING
WF5F (90')	+	300yds 20lb MICRON
WF6F (90')	+	280yds 20lb MICRON
WF7F (90')	+	260yds 20lb MICRON







NYMPH PERFORMANCE FLY RODS

Cortland's Nymph series fly rods were specifically designed for modern nymphing techniques. Built on a super light graphite blank which dampens and recovers quickly for exceptional feel. The low reflective, matte black finish allows for an extremely stealthy approach while providing an addition layer of protection. The down-locking reel seat combined with the composite fighting butt allows for exceptional balance and fast hook sets. Nymph Series fly rods feature over-sized light wire single foot guides for easier passage of fly line, monofilament and knots. All ferrules and guides are coated with highly durable epoxy, resisting cracks, flex stress and excessive knots. Finished with alignment dots, size specific rod bags and a protective cordura rod tube.

NYMPH SPECS

LENGTH	FLY LINE WT	WEIGHT(oz)
10ft 6In	2	3.6
10ft 6In	3	3.8
10ft 6In	4	3.9

- 4 Piece Graphite Blank With Matte Finish
- Anodized Down-locking Reel Seat
- Dual Locking Rings
- Premium Ferrule & Guide Epoxy
- Over-sized Light Wire Single Foot Guides
- High-grade Cork
- Cork Composite Fighting Butt
- Alignment Dots
- Finished with Rod Bag and Cordura Rod Tube



MKII NYMPH PERFORMANCE FLY RODS

Stronger. Lighter. Faster. MKII Nymph Rods are perfect for Nymphing. Balanced weight and the main power in the butt section paired with a downward locking reel seat assists with proper technique. Ergonomic fighting butt provides correct weight distribution and necessary control. Durable, lightweight carbon fiber blank allows you to feel strike detection. Unique guide design allows knots to transition cleanly and assists in line control. The tip section is designed to be extremely light, yet soft enough to protect the finest tippet and not bounce fish.


- High Modulus Graphite Blank
- Lightweight and Balanced
- Tactical Matte Finish
- Western Grip
- 4 Piece Rod
- Anodized Down-locking Reel Seat

MKII NYMPH SPECS

LENGTH	FLY LINE WT	WEIGHT(oz)
10 ft	2	3.3
10ft 6In	3	3.4
11 ft	2	3.5
11 ft	3	3.6

- Dual Locking Rings
- Over-sized Light Wire Single Foot Guides
- High-grade Cork
- Cork Composite Fighting Butt
- Finished with Rod Bag and Cordura Rod Tube





MKII PERFORMANCE FLY RODS

Stronger. Lighter. Faster. MKII Rods are built to cover every situation. Designed to throw a tight loop with a long range floating line. Feature enough power across the blank to effortlessly cast a heavy sinking line. Premium grade cork has been used for the handles. Each of the rods features a comfortable fighting butt for extra control while fighting fish. Single foot guides and a stealthy unpainted finish round these rods off with an extremely tactical look.

- High Modulus Graphite Blank
- Lightweight and Balanced
- Tactical Matte Finish
- Full Wells Grip
- 4 Piece Rod
- Anodized Down-Locking Reel Seat

MKII SPECS

FLY LINE WT	WEIGHT(oz)
6	4.1
7	4.2
8	4.3
	6 7

- Dual Locking Rings
- Over-sized Light Wire Single Foot Guides
- High-grade Cork
- Cork Composite Fighting Butt
- Finished with Rod Bag and Cordura Rod Tube



3736 KELLOGG ROAD, CORTLAND, NY 13045

info@cortlandline.com 1 (800) 847 - 6787

Ĕ

CORTLAND ONLINE

Visit Cortland's website to view our full product listing of Fly Lines, Tippet, Leaders, Backing, Extensions, Fly Rods, Fly Reels and Fishing Accessories.

WWW.CORTLANDLINE.COM

